
LITEC Italia Spa Via Raffaello, 31 31021 Mogliano Veneto (TV) - Italy Tel. +39 041.5960000 Fax +39 041.5970186 info@litectruss.com

www.litectruss.com





## P Series

P Series trusses are designed with main tubes (50 x 2 mm) and diagonals (16 x 2 mm), and use conical connectors. They are compact and strong, and represent the perfect solution for fixed installations and the exhibition industry.

The series also includes rings and corners.



#### LINEAR ELEMENTS

code	cm	kg
QC30P050	29x29x50	3.0
QC30P100	29x29x100	5.0
QC30P200	29x29x200	11.0
QC30P300	29x29x300	16.8

Chords **A**: extruded tube Ø 50x2 mm EN AW 6082 T6

Diagonals **B**: extruded tube Ø 16x2 mm EN AW 6082 T6

Fast conical connection system.

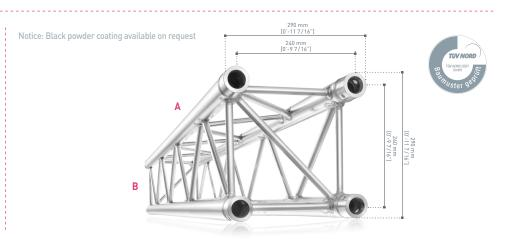
#### LOAD TABLE

		↓ F	$\downarrow$ F $\downarrow$ F
	UNIF. DISTRIBUTED LOAD	CENTRE POINT LOAD	THIRD POINT LOAD
SPAN m	point load kg/m	point load kg/m	point load kg/m
4	426	1171	852
6	257	771	578
8	142	568	426
10	89	444	333
12	60	359	269
14	42	297	222
16	31	248	186
18	23	210	157
20	18	177	133

Load table has been prepared in accordance with DIN4113 and DIN18800. When calculating the allowable loads it is assumed that the load is suspended from the bottom chord and the truss is supported from the top chord at each end.

The values shown in the table are the allowable static loads that can be applied to the truss. This is the live load or the payload.

The self-weight of the truss has been taken into account when calculating the values in the table. It should be noted that this are idealized loading conditions and the User shall re-analyze the truss for the loading conditions which prevail for the application being considered.











LITEC Italia Spa Via Raffaello, 31 31021 Mogliano Veneto (TV) - Italy Tel. +39 041.5960000 Fax +39 041.5970186 info@litectruss.com

www.litectruss.com





# P Series Corners & Accessories



QC30K8 SIX-WAY DADO



QC30PL2090 90° TWO-WAY CORNER



QC30PL3 90° THREE-WAY CORNER



QC30PT3 THREE-WAY T CORNER



FPC30P UNIVERSAL TRUSS FLOOR PLATE - 30 CM



QC30PL2ADJ
ADJUSTABLE TWO-WAY CORNER

# Connection Systems


### TRUSS CONNECTORS



QCPFC
QUICK CONNECTION SET – 4 PIECES

**Notice:** Trusses do not include set of connectors/pins/clips

### MALE CONNECTOR FITTING FOR DADO



DADO CONNECTION SET - 4 PIECES

EASY ATTACHMENT TO MATCH TRUSS PIN ORIENTATION

Notice: DADOS do not include set of connectors/pins/clips. Quantity depends on project specification







